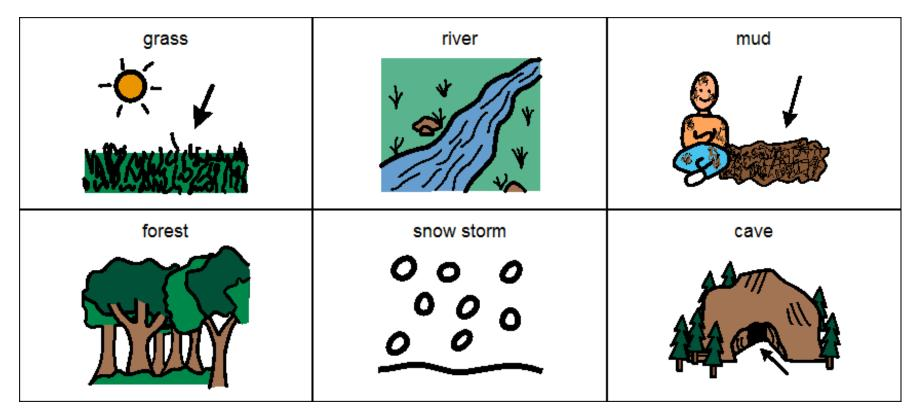
Big Sequencing Photos




Small Sequencing Photos

-I Velcro these into the book for the added visual support and to help the lower language kids with sequencing.

grass	river	mud	forest	snow storm	cave
	* * 18.	& /	NUSS	000	A CONTRACTOR
NOR CONTRACTOR	×2110 .*	Sec. Sec.	Day	0.00	


Teaching "scared".

-Flip over each card and decide if it's something that makes you scared and if not how does that object or action make you feel. Talk about how some people are scared of spiders and others might not be.



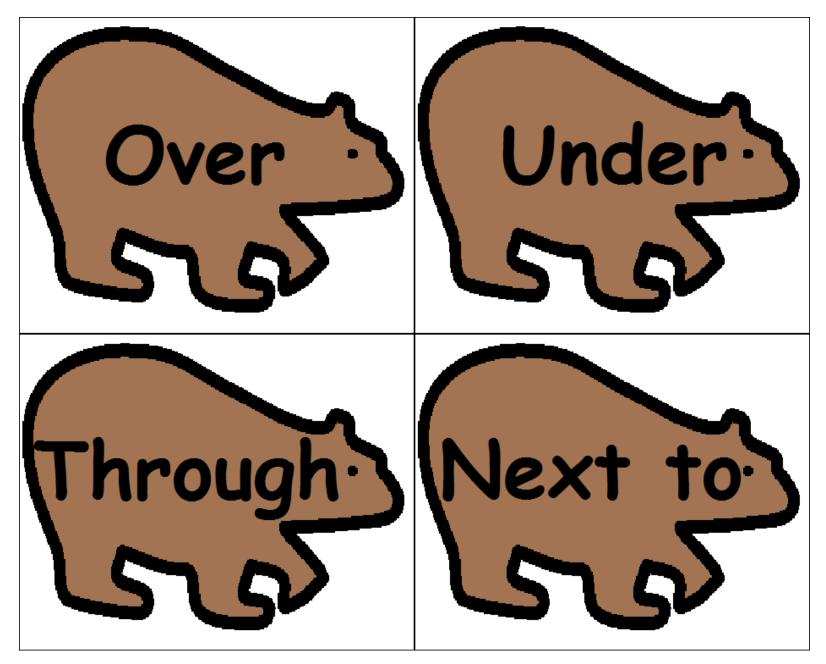
Expanding Utterances

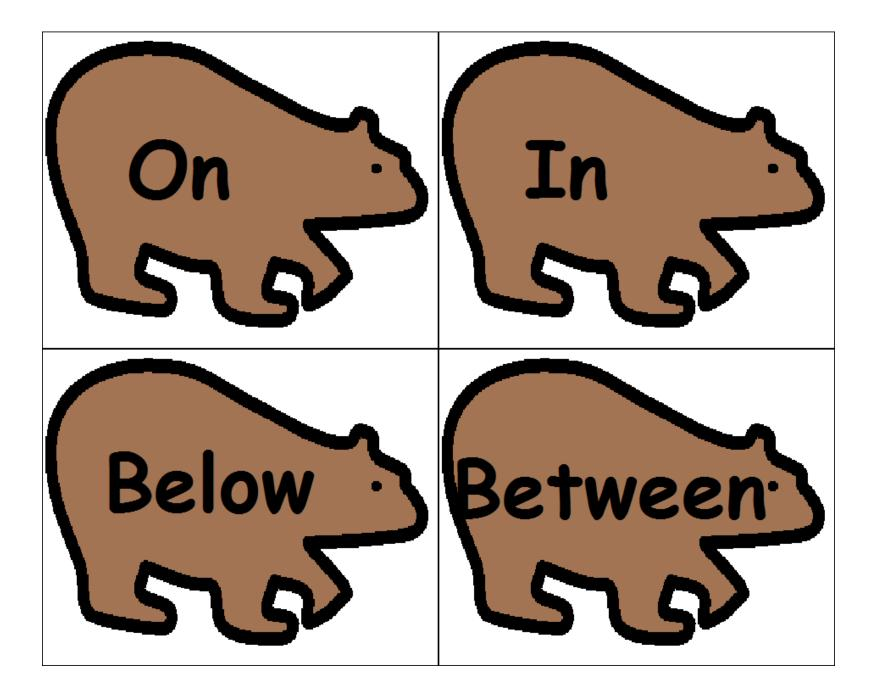
-Use these Cards to help your Children expand their vocabulary. Plus extra practice with -ing. I like to write them out on sentence strips and once the student has come up with the sentence we stick the picture next to the sentence strip it goes with.




Prepositions

-Have your kids act out these prepositions with the bears.





-Hide these bears around your room. When a student finds a bear they have to tell the group what Color and where they found it (i.e. "I found the blue bear under the door.")



Other activities:

-Go on your own bear hunt around the school or around your room. Here are some other one's I've used:

We're going on a bear hunt	We're going on a bear hunt	We're going on a bear hunt	We're going on a bear hunt
We're going to catch a big one	We're going to catch a big one	We're going to catch a big one	We're going to catch a big one
What a beautiful/cloudy day	What a beautiful/cloudy day	What a beautiful/cloudy day	What a beautiful/cloudy day
We're not scared	We're not scared	We're not scared	We're not scared
Look stairs!	Look the principal's office!	Look the playground!	Look the cafeteria!
Long narrow stairs	The big and scary office	The bright and fun playground	The big and loud cafeteria
We can't go over them	We can't go over it	We can't go over it	We can't go over it
We can't go under them	We can't go under it	We can't go under it	We can't go under it
We have to go down them!	We have to go through the door!	We have to go through it!	We have to go through it!
-			

I'll have someone put a teddy bear on my table after we've left so that we can get excited and loud and not disturb others. I also describe the bear we're looking for. Our school mascot is a bear, so we've got them all over the school. It also helps work on descriptive language ("That isn't a big, purple bear, it's a (size),(color) bear.")

-Compare and Contrast

Read *We're Going On A Lion Hunt* and compare and contrast the two stories. I like to use a t-chart and have the words "same" and "different" at the top.

-Following Directions

I have a floor mat with roads, buildings etc. Take a bear and put it on one end of the mat and the children have to figure out how to get the car to the bear. This is a good time to review right/left, and prepositional terms. It's a good team work activity as well.

-Onomatopoeia (took me 5 times to spell this word right) This book has some great vocal associations. Try and come up with other onomatopoeias.

-Idioms You're a bear in the morning. As gruff as a bear. Hungry as a bear. Find a whole list of animal idioms here (<u>http://www.idiomconnection.com/animal.html</u>).